# FIS GAS SENSOR SP-41 for REFRIGERANT DETECTION: HCFCs (R-22)

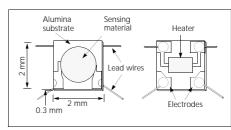
The SP-41 is a tin di-oxide semiconductor gas sensor which has a high sensitivity to HCFCs (e.g. Freon: R-22) with reduced sensitivity to other gases such as alcohol.

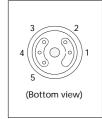
#### Structure

Gas sensitive semiconductor material is formed on the alumina substrate on which the gold electrodes are printed. A thick film heater of ruthenium oxide is printed on the reverse of the substrate and placed in the plastic housing (Fig 1).

#### **Operating conditions**

Fig 2 shows the standard operating circuit for this model. The change of the sensor resistance ( $R_s$ ) is obtained as the change of the output voltage across the fixed or variable resistor ( $R_L$ ). In order to obtain the best performance and specified characteristics, the values of the heater voltage ( $V_H$ ) circuit voltage ( $V_C$ ) and load resistance ( $R_L$ ) must be within the range of values given in the standard operating conditions shown in the Specification table on the next page.







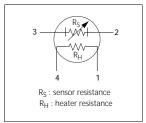
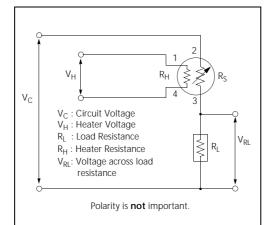


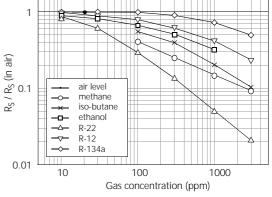
Fig 1d. Equivalent circuit

The sensitivity characteristics of the SP-41 is specified by the following parameters.

- Sensor resistance level: at R-22 1000 ppm
- Sensor resistance change ratio: between R-22 1000 ppm and 3000 ppm

See the specification table on the next page for further details.




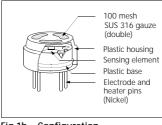


#### SPECIFICATIONS

Fig 2. Standard circuit

Fig 3. Sensitivity characteristics





### Fig 1b. Configuration

#### Sensitivity characteristics

Fig 3 shows the sensitivity characteristics curves of the SP-41 (typical data). Sensitivity characteristics of the FIS gas sensors are expressed by the relationship between the sensor resistance and gas concentration. The sensor resistance decreases with an increase of gas concentration based on a logarithmic function.

## Specifications

#### A. Standard Operating conditions

Symbol	Parameter	Specification	Conditions etc.
V <sub>H</sub>	Heater voltage	5.0 V ± 4 %	AC or DC
V <sub>C</sub>	Circuit voltage	5.0 V ± 4%	AC or DC
RL	Load resistance	Variable	P <sub>S</sub> < 15 mW
R <sub>H</sub>	Heater resistance	$40 \ \Omega \pm 2 \ \Omega$	at room temperature
P <sub>H</sub>	Heater power consumption	400 mW (Typical value)	$P_{H} = V_{H}^{2} / R_{H}$
P <sub>S</sub>	Power dissipation of sensing element	Less than 15 mW	$P_{\rm S} = \frac{(V_{\rm C} - V_{\rm Rl})^2}{R_{\rm S}}$

#### B. Environmental conditions

Symbol	Parameter	Specification	Conditions etc.
Тао	Operating temperature	-10 °C to 60 °C	
Tas	Storage temp	-20 °C to 70 °C	Recommended range
RH	Relative humidity	Less than 95% RH	
(O <sub>2</sub> )	Oxygen concentration	21% (Standard condition)	Absolute minimum level: more than 18%
		The sensitivity characteristics are influenced by the variation in oxygen concentration.	

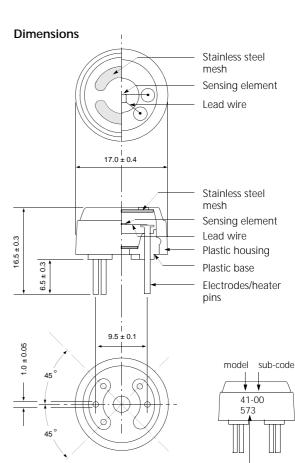
#### C. Sensitivity characteristics

Model	SP-41-00		
Symbol	Parameter	Specification	Conditions etc.
R <sub>S</sub>	Sensor resistance	1 k $\Omega$ to 10 k $\Omega$	At 1000 ppm of R-22/air
β	Ratio of sensor resistance	0.25 to 0.55	R <sub>S</sub> at 3000 ppm of R-22 R <sub>S</sub> at 1000 ppm of R-22
Standard Test Conditions:		Temp: 20 °C ± 2 °C Humidity: 65% ± 5% (in clean air)	$\begin{array}{l} V_C: 10.0 \; V \pm 1\% \\ V_H: 5.0 \; V \; \pm 1\% \\ R_L \; : 10.0 \; k\Omega \pm 5\% \end{array}$
		Pre-heating time: mo	ore than 96 hours

#### D. Mechanical characteristics

Items	Conditions		Specifications
Vibration	Frequency: Vertical amplitude: Duration:	100 cpm 4 mm 1 hour	Should satisfy the specifications shown in the
Shock	Acceleration: Number of impacts:	100 G 5 times	sensitivity characteristics.

#### Please contact



Scale: mm

Weight : 1.75g

#### E. Parts and Materials

No.	Parts	Materials
1	Sensing element	Tin dioxide (SnO <sub>2</sub> )
2	Substrate	Alumina (Al <sub>2</sub> O <sub>3</sub> )
3	Lead wire	Noble metal alloy (Au-Pd-Mo)
4	Heater	Ruthenium oxide (RuO <sub>2</sub> )
5	Electrode	Gold (Au)
6	Plastic housing	Nylon 46 (UL94HB)
7	Plastic base	Nylon 66 (UL94HB)
8	Stainless steel mesh	SUS 316 (100 mesh, double)
9	Heater/electrode pins	Nickel

#### March 2006

production lot

FIS Inc. 3-36-3, Kitazono
Itami, Hyogo 664-0891 Japan
Tel: +81-72-780-18

Tel: +81-72-780-1800 Fax: +81-72-785-0073 http://www.fisinc.co.jp

In the interest of continued product improvement, we reserve the right to change design features without prior notice.

ESP4100.fm 060304162139

SP-41